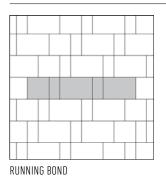

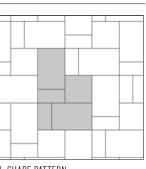


♣ LAYING PATTERNS







L-SHAPE PATTERN

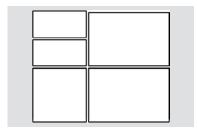
 ${\it Check\ with\ your\ local\ Belgard\ Representative\ for\ product\ availability\ and\ color\ options.}$

ORIGINS"18

PAVER

EMULATES THE LOOK AND TEXTURE OF NATURAL STONE WITH THE CONVENIENCE OF MODULAR SIZING

♣ PALLET LAYOUT



⊘ FEATURES & BENEFITS

- True installed dimensions for optimal layout
- Clean lines and a modern architectural appearance
- Can be utilized to construct an ADA-compliant pavement
- 3 mm micro-chamfer width to minimize vibration and enhance wheelchair comfort
- Reduced cuts, installation time and waste
- Increased options for creative patterns
- Sizes compatible with other Origins stone-textured line, Dimensions sizes and Geometric Shapes

♠ SHAPES & SIZES

60MM



9 x 18 x 2¾ 230 x 457 x 60 mm



18 x 18 x 2¾ 457 x 457 x 60 mm



18 x 27 x 23/8 457 x 685 x 60 mm













